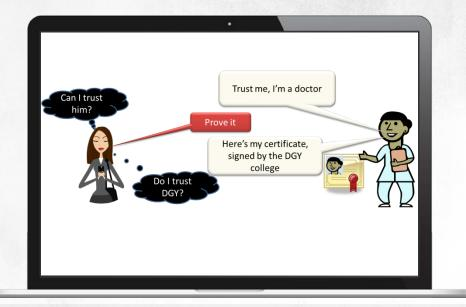


Public Key Infrastructure, or the "Trust but verify" rule and How to deploy it

How to build a trust relationship

Certificates are used to verify identity

To trust a certificate, you must trust the certification authority that issued the certificate





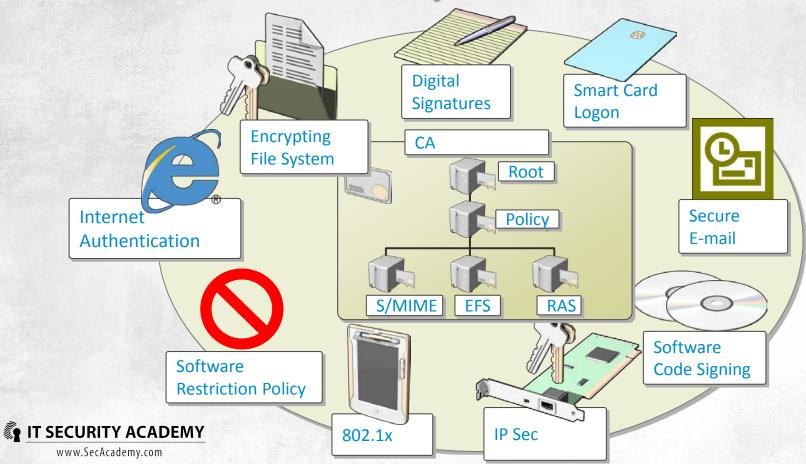
Public key infrastructure

A public key infrastructure is made up from:

- Certification authorities
- Certificates issued by CAs
- Certificate templates
- Certificate distribution points
- Certificate revocation list distribution points
- And software for using and managing a PKI



Public key infrastructure



Public key infrastructure

Deploying a PKI in Windows will allow you to:

- Encrypt stored data using EFS
- Implement strong user authentication with the help of smart cards and the expanded version five of Kerberos
- Authenticate users and networked devices (both in wired and wireless networks) using the 802.1X standard
- Encrypt and digitally signed email messages using S/MIME
- Digitally sign programs
- Encrypt and digitally sign transmitted data using IPSec
- Verify the identity of web servers and guarantee the confidentiality and integrity of data transmitted across the servers and their clients, using SSL/TLS
- Enforce health policy compliance for networked devices, using NAP
- Use software restriction policies to block programs based on their manufacturer certificates

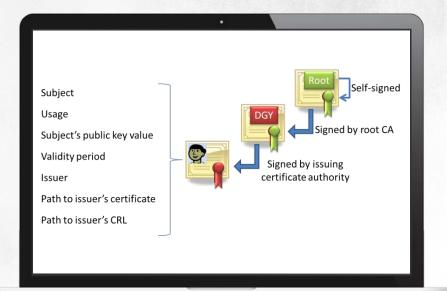
A public key infrastructure is a complex and fully functional but easy-to-deploy cryptography system



How to trust certificates

A certificate can only be trusted if the certificate for the root CA that issued it is on the list of trusted certification authorities

The root CA certificate is the basis of a trust relationship

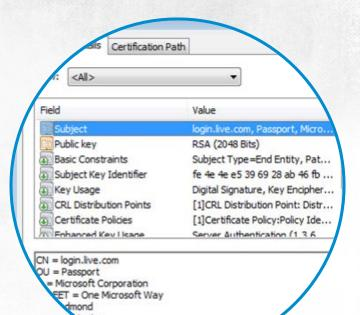




Certificates

All certificates that comply with the X.509 standard must have:

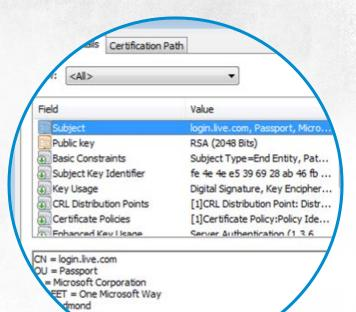
- Version number (most certificates nowadays comply with the third version of X.509)
- Subject's public key
- Serial number unique for all certificates issued by a given CA
- Certificate revocation list distribution points, or the URLs where you can check if a certificate is revoked
- URLs where you can obtain information on CAs with AIA extensions
- Information on enhanced key usage
- Certificate issuance policies and issuer statement





Certificates

Certificates are digitally signed by issuing certification authorities, and any changes made to the certificate will cause it to be revoked





Certificate life cycle

- CA receives a certificate request
- If the request is authorised, the CA issues the certificate
- The certificate is delivered to the user, host or service
- Applications in the PKI use the certificate correspondingly to its usage and purposes
- The certificate expires (it may also be revoked prior to expiry). From this point on, it is impossible to use the certificate
- The CA receives a request to renew the existing certificate. If it is authorised, the certificate is renewed and can be used again



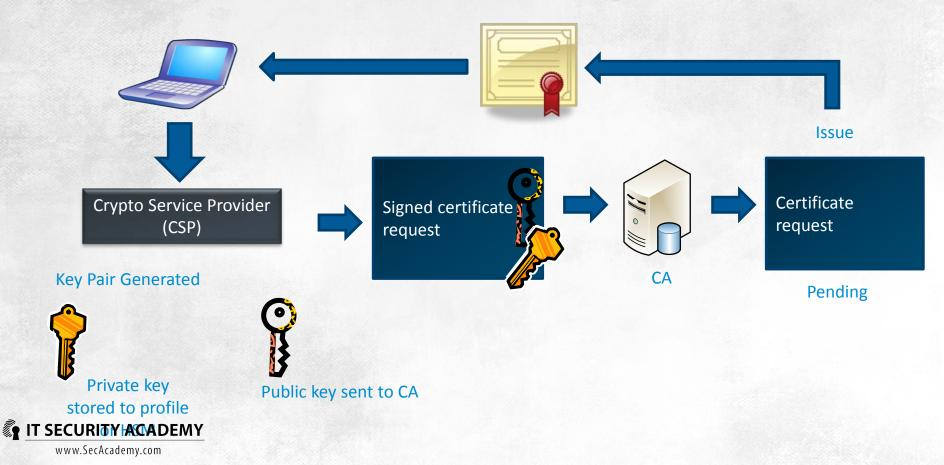
Certificate life cycle

A certificate must be validated before it can be used. Validating a certificate is a two-stage process:

- A certificate is correct (trusted) only if it was signed by a trusted CA, and that's why trusted root CA certificates are downloaded first. At this stage the system checks certificates submitted by AIA points and the group policy applicable for the computer as well as certificates cached earlier
- Next, the system checks the validity of all certificates on the path between the trusted CA and the checked certificate



Certificate issuing



Certificate request

Requests may be made:

- Through the Certificates MMC
- Through a CA website
- Automatically

	Private Key Certification Authority Signa	
The subject of a certificate is the us enter information about the types o in a certificate.	er or computer to which the certificate is issue f subject name and alternative name values the	d. You can at can be used
Subject of certificate		
The user or computer that is receiving	ng the certificate	
Subject name: Type:		
Full DN	Add >	
Value:	Add >	
Value.	< Remove	
l		
Alternative name:		
Type:		
Directory name		
Value:	Add >	
	< Remove	
Learn more about subject name		
Learn more about subject name		



Certificate request

Requests may be made:

- Through the Certificates MMC
- Through a CA website
- Automatically

Define Policy Settings	Auto-Enrollment Proper	ties ?X	
in the second se		1	
Enroll user and computer cer	tificates automatically		
Configuration Model:	Enabled	•	
Renew expired certificate revoked certificates	es, update pending certificat	es, and remove	
Update certificates that u	use certificate templates		
Expiration notification			
Show expiry notifications lifetime is	when the percentage of rea	maining certificate	
10 * %			
Learn more about Automatic	certificate management		
	anna maranana wananaka mumuman		



Certificate verification

To be trusted (accepted) the certificate:

- Must comply with X.509
- Must have a correct thumbprint
- Must be valid (not pertaining to root CA certificates)
- Must not be revoked (its number is not included in CRLs issued by an appropriate CA)
- Is used as intended



Certificate authorities

System users get their identity verified against certificates, and this means that also certification authorities must have their certificates

This is applicable to root CAs as well (CAs at the very top of a trust hierarchy)

The root CA certificate is self-signed as the CA cannot request another CA to issue the certificate

🗢 🌩 🖄 💼 🛍 🖸 💿				
Console Root Conflicters (Local Computer) Conflicters (Local Computer) Trusted Root Certification Authonities Conflicters Trusted Publishers Trusted Publishers Trusted Publishers Third-Party Root Certification Authonities Third-Party Root Certificates Homegroup Machine Certificates Homegroup Auchine Certificates Trusted People Trusted Devices	I soued To Class 3 Public Primary Certificat. Class 3 Public Primary Certificat. Class 3 Public Primary Certificat. Class 3 Public Primary Certificat. Estimutante Secure Server Certificate GlobalSign Root CA GlobalSign Root CA GlobalSign Root CA GlobalSign Root CA GlobalSign Root Authenticodetim Ro- Microsoft Root Authenticodetim Ro- Root Root Root Root Root Root Root Root	Class 2 Public Pinnary Certificatio Copyright (c) 1997 Microsoft Corp. Entrust.net Certification Authority, Entrust.net Secure Server Certificate. Authority Globali Root Microsoft Root Authority Microsoft Authority. Microsoft Root Authority Microsoft Root Certificate Authonia, Microsoft Root Certificate Authonia,	5/25/2019 8/22/2018 1/28/2028 8/13/2018 6/25/2019 12/31/1999 12/30/2020 5/9/2021 1///2004 1/1/2021 12/31/2020 12/31/2020 12/31/2020	Intended Purposes Secure Email, Client Secure Email, Client Time Stamping Server Authenticati. Secure Email, Server Secure Email, Client Secure Email, Code (All) (All) Time Stamping Server Authenticati. Server Authenticati. Server Authenticati. Server Authenticati. Secure Email, Client Secure Email, Client Secure Email, Client



Certificate authorities

Building trust starts with adding this certificate to your list of trusted certification authorities

The global (Internet) trust model involves automatically placing several root CA certificates on lists of trusted certification authorities for all computers

If you trust a CA, you trust all the valid certificates it signs, including certificates issued for other CAs

Public Primary Certificat	Issued By Class 3 Public Primary Certificatio	Expiration Date 8/1/2028	Intended Purposes
net Secure Server Certifi Secure Certificate Auth gn Root CA herTrust Global Root ww.valicert.com/ ft Authenticode(tm) Ro ft Root Authority ft Root Certificate Auth	Copyright (c) 1997 Microsoft Corp. Entrustnet Cetrification Authonity Entrust.net Secure Cetrifica. Equital Secure Cetrificate Authonity Globalisin Roce CA GTE CyberTrust Global Rocet. http://www.valicett.com/ Microsoft Roct Authonity Microsoft Roct Authonity Microsoft Roct Authonity Microsoft Roct Cetrificate Authonic No LiABLITY ACCEPTED, (c)97 V Thavte Premium Server CA Thavte Timestamping CA UTN-USEPFirs-Object	1/7/2004 12/30/1999 7/24/2029 5/25/2019 8/22/2018 8/13/2018 6/25/2019 12/31/1999 12/31/1999 12/30/2020 5/9/2021 1/7/2004 1/7/2004 12/31/2020 12/31/2020 12/31/2020 12/31/2020	Secure Email, Clien Secure Email, Core Time Stamping Server Authenticati Secure Email, Serve Secure Email, Serve Secure Email, Core cAllo CAllo Time Stamping Server Authenticati Server Authenticati Server Authenticati Secure Email, Clien Secure Email, Clien Secure Email, Clien Secure Email, Clien
ft ft III P T E C T	ww.valicert.com/ A Authenticode(tm) Ro t Root Authority Root Certificate Auth LITY ACCEPTED, (c)97 termium Server CA imestamping CA RFirst-Object Class 3 Public Primary Fust Network	ww.valicet.com/ http://www.valicet.com/ Authenticode(m) Row. Root Authonis (Microsoft Ruthenticode(tm) Rot. Root Certificate Authon. LITY ACCEPTED, (c)97 NO LIABILITY ACCEPTED, (c)97 V Instantion Server CA Thavte Premium Server CA	ww.valicett.com/ http://www.valicett.com/ 6/25/2019 t Authenticode(tm) Ro. Microsoft Authenticode(tm) Roct. 12/31/1999 Root Juthon Microsoft Root Authonity 12/30/2020 Root Centificate Auth. Microsoft Root Centificate Authonit. 5/9/2021 ITV ACCEPTED. (2017). NO LIABUITY ACCEPTED. (2017) // 17/2004 termium Server CA Thavate Premium Server CA 12/31/2020 imestamping CA Thavate Premium Server CA 12/31/2020 imestamping CA Thavate Tremium Server CA 70/2019 Class 3 Public Primary VeriSign Class 3 Public Primary Ce. 716/2036 Trust Network VeriSign Trust Network 5/38/2018 Trust Network VeriSign Trust Network 8/1/2028



Certificate authorities

Trust means that if you trust a root CA, you also trust the certificates signed by subordinate CA it authorises

File Action View Favorites Window Hel	p			- 8 1
🗢 🔿 🖄 🛅 🗋 🔍 😔 📓 📅				
Console Root	Issued To	Issued By	Expiration Date	Intended Purposes
Occonflicates (Local Computer) Occonflicates (Local Computer) Occonflicates Conflicates Trusted Publishers Trusted Publishers Trusted Publishers Trusted People Trusted Devices Smart Card Trusted Roots Trusted Devices	Class 3 Public Primary Certificat. Class 3 Public Primary Certificat. Class 3 Public Primary Certificat. Composition Authon: Entrust.net Certification Authon: Class 2 Public Root CA Class 3 Pu	Class 3 Public Primary Certification. Class 3 Public Primary Certification. Cates 3 Public Primary Certification. Categoright (c) 1997 Microsoft Corp. Entrust.nt Secure Servic Certificate Entrust.nt Secure Servic Certificate GlobalSign Root CA GTE Cyber Trust Global Root http://www.valient.com/ Microsoft Root Authonity. Microsoft Root Authonity. Microsoft Root Authonity. Microsoft Root Certificate Authoni NO LIABILTY ACCEPTED. (c)97 V Thavlet Premium Server CA Thavlet Premium Server CA Thavlet Premium Server CA Thavlet Spremium Server CA Spremium Serve	8/1/2028 1/7/2004 1/7/2004 1/7/2004 1/20/1/999 1/24/2028 5/25/2019 8/22/2018 1/22/2018 1/24/2028 8/13/2018 6/25/2019 1/2/11/1999 1/2/11/2024 1/2/11/2024 1/2/2020 1/2/11/2024 1/2/2020 5/18/2018 8/11/2028	Secure Email, Client. Secure Email, Client. Time Stamping Server Authenticati. Secure Email, Server. Server Authenticati. Secure Email, Code eAll> eAll> eAll> Server Authenticati. Server Authenticati.
	4	- 111		



Planning the PKI

Because one CA sign should not issue all certificates in a system, the first thing to consider is to plan a certification authority hierarchy

Designing your CA hierarchy, here's several factors you should take into account:

- Certificate usage (secure email, authenticating users via smart cards, encrypting files, using IPSec to secure communications)
- The existing security policy (for instance, the different privileges of permanent and contingent workers)
- The (probable) necessity to exchange data with business partners
- Administrative requirements (who will manage certification authorities and certificates)
- Availability and reliability requirements (how a potential CA failure will affect the operation of a computer system and when this disaster must be dealt with)
- Legal requirements (for instance whether your system must comply with international security standards to get for example the FIPS 140-1 level 2 certificate)



Planning the PKI

If your system is running multiple certification authorities, this minimises the risks connected to compromising the root CA

Because the loss of trust between all users is a consequence of losing control over the root certification authority, the root CA must be offline and stored in a safe place



Deploying the PKI

Windows servers may have the role of a stand-alone certification authority or enterprise certification authority (which are CAs integrated with Active Directory)

Stand-alone	Enterprise certification authority
Doesn't need Active Directory	May only be run on a member server in Active Directory (including domain controllers).
Enrolment must be requested manually	Autoenrollment possible, based on certificate templates.
Certificate requests must be evaluated manually	Certificate requests may be evaluated automatically, based on a certificate's access control list



Root ca

The CAPolicy.inf configuration file should contain the following:

- Existing security policies. Each policy must have a unique name and identifier, a short description and the URL to it (this data will be put in all certificates issued by a CA)
- Publication intervals for CRLs
- Validity period for CA certificates and settings for renewal after expiry
- CA key length
- CRL distribution point URLs as well as AIA URLs. For root certification authorities, both pieces of information should be deleted. Thanks to this, only the presence of the root CA certificate will be checked

A finished CAPolicy.inf file should be saved to the Windows system folder

The Add Roles wizard will guide you through the remaining steps in root CA installation



[Version] Signature = "\$Windows NT\$"

[CAPolicy] Policies = InternalPolicy

[InternalPolicy] OID = 1.2.3.4.5.6.7.8.9.10 NOTICE = "Root CA security policy ..." URL = "http://subca.ms.pl/RootCA.htm"

[certsrv_server] RenewalKeyLength = 4096 RenewalValidityPeriodUnits = 16 RenewalValidityPeriod = years CRLPeriodUnits = 12 CRLPeriod = weeks CRLDeltaPeriodUnits = 0 CRLDeltaPeriod = days

[AuthorityInformationAccess] Empty = True

[CRLDistributionPoint] Empty = True



Since root CA will not be online at all times, you need to change the default paths to its CRL distribution points and authority information access (AIA) as well as prolong the validity period of certificates issued by this CA

Additionally, you need to prolong the validity period of certificates issued by root CA to for example 10 years: this value will simultaneously specify the maximum possible validity period for certificates signed by subordinate certification authorities

- certutil -setreg ca\ValidityPeriodUnits 10
- certutil -setreg ca\ValidityPeriod "Years"





Next, you need to generate a CRL and publish it along with a root CA certificate on a web server and in Active Directory

- certutil -addstore -f Root RootCA_ROOTCA.crt
- certutil -addstore -f Root RootCA.crl
- certutil -dspublish -f RootCA_ROOTCA.crt
- certutil -dspublish -f RootCA.crl





Installing and setting up subordinate certification authorities follows the same blueprint and is independent from their position in the hierarchy

Because these certification authorities are usually enterprise CAs, they don't require having a CAPolicy.inf file or self-publication of their certificates

What is required is having them signed by the root CA





Administering a public key infrastructure is managing certification authorities and certificates

The two functions should be delegated to two different administrators. The CC standards specify that no user of a public key infrastructure may have more than one administrative role in it

In Windows servers you can assign one of these four roles to users (members of any of these cannot be simultaneously system administrators)

- Certification authority administrator
- Certificate manager
- Certification authority backup operator with rights to create and restore backups of certification authorities
- Certification authority auditor with rights to monitor all other system users

The two latter roles are configured using Group Policy

When you assign a user to a role, enable role separation. When role separation is enabled, users who are members of more than one role will lose access to the certification authority

IT SECURITY ACADEM RoleSeparationEnabled 1



Administering a public key infrastructure is managing certification authorities and certificates

The two functions should be delegated to two different administrators. The CC standards specify that no user of a public key infrastructure may have more than one administrative role in it

In Windows servers you can assign one of these four roles to users (members of any of these cannot be simultaneously system administrators)

- Certification authority administrator
- Certificate manager
- Certification authority backup operator with rights to create and restore backups of certification authorities
- Certification authority auditor with rights to monitor all other system users

The two latter roles are configured using Group Policy

When you assign a user to a role, enable role separation. When role separation is enabled, users who are members of more than one role will lose access to the certification authority

IT SECURITY ACADEM RoleSeparationEnabled 1



Administering a public key infrastructure is managing certification authorities and certificates

The two functions should be delegated to two different administrators. The CC standards specify that no user of a public key infrastructure may have more than one administrative role in it

In Windows servers you can assign one of these four roles to users (members of any of these cannot be simultaneously system administrators)

- Certification authority administrator
- Certificate manager
- Certification authority backup operator with rights to create and restore backups of certification authorities
- Certification authority auditor with rights to monitor all other system users

The two latter roles are configured using Group Policy

When you assign a user to a role, enable role separation. When role separation is enabled, users who are members of more than one role will lose access to the certification authority

IT SECURITY ACADEM RoleSeparationEnabled 1

PKI administration

Managing certification authorities task list:

- Installing and setting up certification authorities
- CA certificate renewal
- Monitoring operations run by users and administrators in the system
- Identifying key recovery agents
- Creating and restoring CA backups

Managing certificates task list:

- Creating and modifying certificate templates
- Evaluating certificate requests
- Revoking certificates and deleting revoked certificates
- Publishing CRLs
- Creating and restoring users' private key backups



Certificate templates

Stored in the Active Directory folder, certificate templates define the contents and format of certificates: key length, validity period and usage

Some of these certificates can allow you to create a general-purpose certificate, while others are used to generate specific-purpose certificates

Depending on the recipient type, templates are split into user certificate templates and computer certificate templates



Certificate templates

Three versions:

- Version 1 templates are Windows 2000-based (can also be used in newer systems) and are not customisable apart from permissions. By default, there are more than 20 version 1 certificate templates installed, including administrator, computer, domain controller and user templates
- Version 2 certificate templates comply with Windows 2003 and newer systems and are fully customisable but may only be issued by Windows Enterprise or Datacenter servers. At CA installation, eight version 2 certificate templates are created, including key recovery agent templates, RAS and IAS server templates and Kerberos authentication templates
- Version 3 certificate templates comply with Windows 2008 and newer systems and are fully customisable, enabling among others the use of the most modern cryptography algorithms. Like version 2 certificate templates, they can only be issued by Windows Enterprise or Datacenter servers. At CA installation, one version 3 certificate template is created automatically: it's the certificate template that allows computers that have the online responder role to digitally sign CRLs



Three versions:

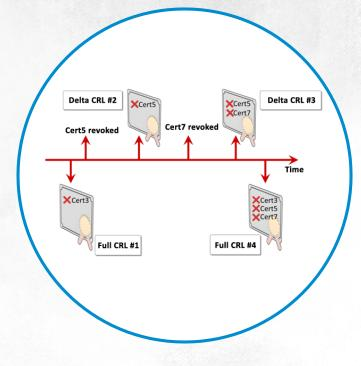
- Version 1 templates are Windows 2000-based (can also be used in newer systems) and are not customisable apart from permissions. By default, there are more than 20 version 1 certificate templates installed, including administrator, computer, domain controller and user templates
- Version 2 certificate templates comply with Windows 2003 and newer systems and are fully customisable but may only be issued by Windows Enterprise or Datacenter servers. At CA installation, eight version 2 certificate templates are created, including key recovery agent templates, RAS and IAS server templates and Kerberos authentication templates
- Version 3 certificate templates comply with Windows 2008 and newer systems and are fully customisable, enabling among others the use of the most modern cryptography algorithms. Like version 2 certificate templates, they can only be issued by Windows Enterprise or Datacenter servers. At CA installation, one version 3 certificate template is created automatically: it's the certificate template that allows computers that have the online responder role to digitally sign CRLs



A certificate manager can revoke a certificate even prior to its expiry

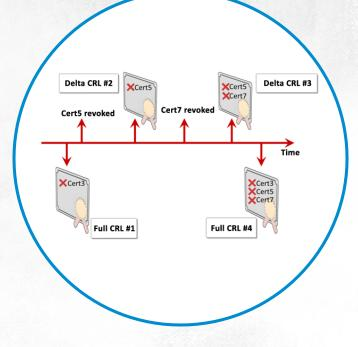
The serial numbers of revoked certificates are automatically put on the CRL lists of a certification authority and once they are published, it's no longer possible to use the certificate

CRL are the go-to way for publishing information about revoked certificates: the more often CRLs are published, the shorter the certificates that have been revoked in the meantime will be used





Regular publications of all CRLs will produce an increase in the amount of data sent across networks. A good solution to this problem is publishing full and Delta CRLs. While full CRLs contain the numbers and reasons for revoking all certificates of a given CA (frequently over several megabytes of data), Delta CRLs only contain information about certificates that have not been included in the previously-published full CRL

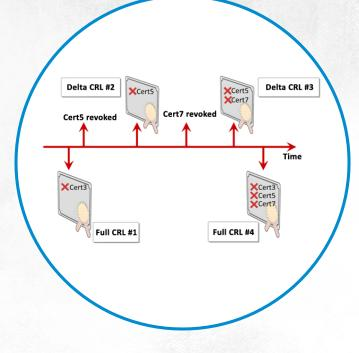




Most symmetric ciphers are block ciphers

Block cipher mode defines the transformation method of variable-length messages (streams of data) into fixed-length blocks

Most block ciphers use Feistel's network, which may be used with any encryption function and doesn't require the function to be reversible







Enterprise certification authorities running in the Windows Enterprise or Datacenter systems can be tasked with archiving private keys

This allows you to restore certificates and related private keys that are lost when a profile is deleted, a smart card is damaged, when the host is corrupted or lost or when the system is reinstalled





Key archival and recovery:

- A user requests a certificate based on a template with the enabled option Archive subject's encryption private key
- The private key, generated in a user's computer, is encrypted using the certification authority public key and is added to a certificate request sent to this authority
- The CA decrypts the private key of the certificate subject, and then encrypts it using a key recovery agent's key and saves it to its database
- The user reports the loss of a private key to a certificate manager
- The certificate manager retrieves the serial number of the certificate to which the lost key was related
- The certificate manage retrieves the encrypted private key and exports it along with the user certificate to the PKCS #7 file
- The encrypted file is forwarded to the key recovery agent, which decrypts it using its private key
- The key recovery agent exports the user certificate and the related private key to the PKCS #12 file
- PKCS #12 along with the password that protects it is released to the user, who imports the certificate contained in it and the lost private key



THANKS



